



Micro Commercial Components 20736 Marilla Street Chatsworth CA 91311

Phone: (818) 701-4933 Fax: (818) 701-4939

# B5817WS Thru B5819WS

## **Features**

- Halogen free available upon request by adding suffix "-HF"
- Guard Ring Protection
- Low Forward Voltage Drop
- For Use in Low Voltage, High Frequency Inverters
- High Surge Current Capability
- Epoxy meets UL 94 V-0 flammability rating
- Moisture Sensitivity Level 1
- Lead Free Finish/RoHS Compliant("P" Suffix designates RoHS Compliant. See ordering information)

## **Maximum Ratings**

- Operating Temperature: -65<sup>o</sup>C to +125<sup>o</sup>C
- Storage Temperature: -65°C to +150°C
- Maximum Thermal Resistance; 500°C/W Junction To Ambient

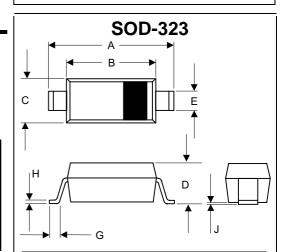
MCC Part Number	Device Marking	Maximum Recurrent Peak Reverse Voltage	Maximum RMS Voltage	Maximum DC Blocking Voltage
B5817WS	SJ	20V	14V	20V
B5818WS	SK	30V	21V	30V
B5819WS	SL	40V	28V	40V

## Electrical Characteristics @ 25°C Unless Otherwise Specified

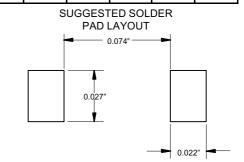
Average Forward Current	I <sub>F(AV)</sub>	1.0A	T <sub>c</sub> = 90°C
Peak Forward Surge Current	I <sub>FSM</sub>	10A	8.3ms, half sine
Maximum Instantaneous Forward Voltage	V <sub>F</sub>	0.45V 0.55V 0.60V	$I_{FM} = 1.0A;$ $T_J = 25^{\circ}C$ (Note 1)
B5817WS B5818WS B5819WS	۷F	0.75V 0.875V 0.90V	I <sub>FM</sub> = 3A; T <sub>J</sub> = 25°C (Note 1)
Maximum DC Reverse Current At Rated DC Blocking Voltage	I <sub>R</sub>	1mA	T <sub>A</sub> = 25°C
Typical junction capacitance	$C_{J}$	120pF	Measured at 1.0MHz , V <sub>R</sub> =4.0V

Notes: 1. Pulse Test: Pulse Width 300usec, Duty Cycle 2%

# 1 Amp Schottky Barrier Rectifier 20 - 40 Volts



DIM	INCHES		ES MM		NOTE
	MIN	MAX	MIN	MAX	
Α	.090	.107	2.30	2.70	
В	.063	.071	1.60	1.80	
С	.045	.053	1.15	1.35	
D	.031	.045	0.80	1.15	
Е	.010	.016	0.25	0.40	
G	.004	.018	0.10	0.45	
Н	.004	.010	0.10	0.25	
J		.006		0.15	







### **Typical Characteristics**

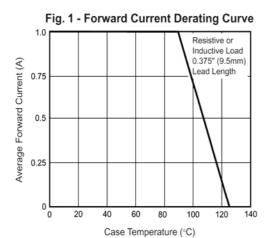
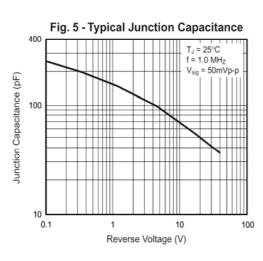
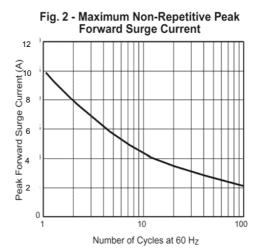
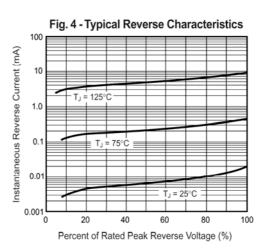
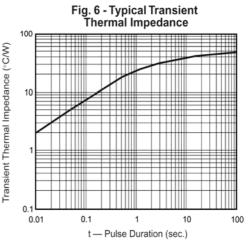


Fig. 3 - Typical Instantaneous Forward Characteristics 50 Instantaneous Forward Current (A) T = 125°C 10 Pulse Width = 300μs 1% Duty Cycle 1.0 = 25°C 0.1 0.01 0.2 0.4 0.6 0.8 Instantaneous Forward Voltage (V)











#### **Micro Commercial Components**

## **Ordering Information:**

Device	Packing	
Part Number-TP	Tape&Reel: 3Kpcs/Reel	

#### \*\*\*IMPORTANT NOTICE\*\*\*

**Micro Commercial Components Corp.** reserves the right to make changes without further notice to any product herein to make corrections, modifications, enhancements, improvements, or other changes. **Micro Commercial Components Corp.** does not assume any liability arising out of the application or use of any product described herein; neither does it convey any license under its patent rights, nor the rights of others. The user of products in such applications shall assume all risks of such use and will agree to hold **Micro Commercial Components Corp.** and all the companies whose products are represented on our website, harmless against all damages.

#### \*\*\*LIFE SUPPORT\*\*\*

MCC's products are not authorized for use as critical components in life support devices or systems without the express written approval of Micro Commercial Components Corporation.

#### \*\*\*CUSTOMER AWARENESS\*\*\*

Counterfeiting of semiconductor parts is a growing problem in the industry. Micro Commercial Components (MCC) is taking strong measures to protect ourselves and our customers from the proliferation of counterfeit parts. MCC strongly encourages customers to purchase MCC parts either directly from MCC or from Authorized MCC Distributors who are listed by country on our web page cited below. Products customers buy either from MCC directly or from Authorized MCC Distributors are genuine parts, have full traceability, meet MCC's quality standards for handling and storage. MCC will not provide any warranty coverage or other assistance for parts bought from Unauthorized Sources. MCC is committed to combat this global problem and encourage our customers to do their part in stopping this practice by buying direct or from authorized distributors.