

Micro Commercial Components



Micro Commercial Components 20736 Marilla Street Chatsworth CA 91311

Phone: (818) 701-4933 (818) 701-4939 Fax:

S3AB **THRU** S₃MB

Heatures

- Halogen free available upon request by adding suffix "-HF"
- Epoxy meets UL 94 V-0 flammability rating
- Moisture Sensitivity Level 1 Low forward voltage drop and high current capability
- Glass passivated die construction
- Surge overload rating to 100A peak
- Ideally suited for automatic assembly
- Lead Free Finish/Rohs Compliant (Note1) ("P"Suffix designates Compliant. See ordering information)

Maximum Ratings

- Terminals: Solder Plated Terminal Solderable per MIL-STD-202, Method 208
- Polarity: Cathode Band
- Weight: 0.093 grams (approx)

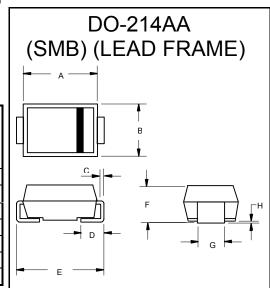
MCC	Device	Maximum	Maximum	Maximum
Catalog	Marking	Recurrent	RMS	DC
Number		Peak Reverse	Voltage	Blocking
		Voltage		Voltage
S3AB	S3AB	50V	35V	50V
S3BB	S3BB	100V	70V	100V
S3DB	S3DB	200V	140V	200V
S3GB	S3GB	400V	280V	400V
S3JB	S3JB	600V	420V	600V
S3KB	S3KB	800V	560V	800V
S3MB	S3MB	1000V	700V	1000V

Hectrical Characteristics @25°CUhless Cherwise Specified

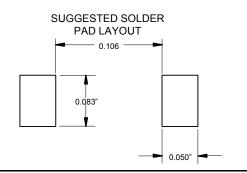
200th ear a laractorieties \$20 Carross and wise aposition				
Average Forward	Ιο	3.0A	$T_T = 75^{\circ}C$	
Current				
Peak Forward Surge	I _{FSM}	100A	8.3ms, half sine	
Current				
Maximum				
Instantaneous	V_{F}	1.15V	$I_{FM} = 3.0A;$	
Forward Voltage			$T_J = 25^{\circ}C$	
Maximum DC				
Reverse Current At	I_{R}	10uA	$T_J = 25^{\circ}C$	
Rated DC Blocking		250uA	$T_{\rm J} = 125^{\rm O}{\rm C}$	
Voltage				
Typical Junction	CJ	40pF	Measured at	
Capacitance			1.0MHz, V _B =4.0V	

Note: 1. High Temperature Solder Exemptions Applied, see EU Directive Annex 7.

3.0 Amp Glass **Passivated Rectifier** 50 to 1000 Volts



DIMENSIONS						
	INCHES		MM			
DIM	MIN	MAX	MIN	MAX	NOTE	
Α	.160	.185	4.06	4.70		
В	.130	.155	3.30	3.94		
С	.006	.012	0.15	0.31		
D	.030	.060	0.76	1.52		
Е	.200	.220	5.08	5.59		
F	.079	.103	2.01	2.62		
G	.075	.087	1.91	2.21		
H	.002	.008	0.05	0.203		



S3AB thru S3MB



Micro Commercial Components

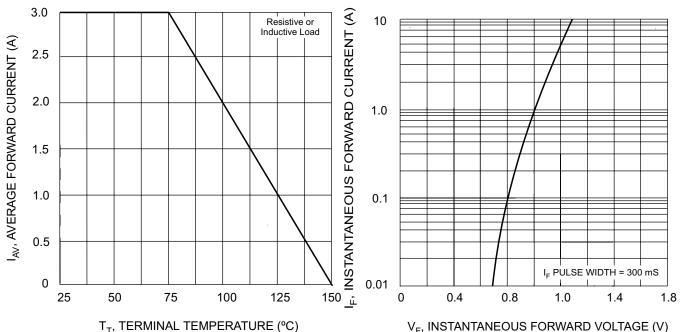
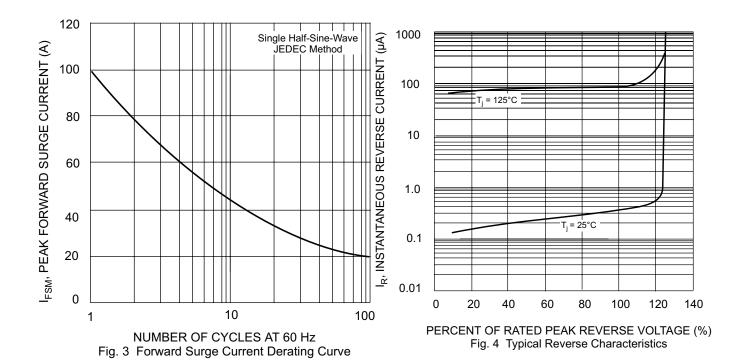


Fig. 1 Forward Current Derating Curve

V_F, INSTANTANEOUS FORWARD VOLTAGE (V) Fig. 2 Typical Forward Characteristics





Ordering Information:

Device	Packing
Part Number-TP	Tape&Reel: 3Kpcs/Reel

Note: Adding "-HF" suffix for halogen free, eg. Part Number-TP-HF

IMPORTANT NOTICE

Micro Commercial Components Corp. reserves the right to make changes without further notice to any product herein to make corrections, modifications, enhancements, improvements, or other changes. **Micro Commercial Components Corp.** does not assume any liability arising out of the application or use of any product described herein; neither does it convey any license under its patent rights, nor the rights of others. The user of products in such applications shall assume all risks of such use and will agree to hold **Micro Commercial Components Corp.** and all the companies whose products are represented on our website, harmless against all damages.

LIFE SUPPORT

MCC's products are not authorized for use as critical components in life support devices or systems without the express written approval of Micro Commercial Components Corporation.

CUSTOMER AWARENESS

Counterfeiting of semiconductor parts is a growing problem in the industry. Micro Commercial Components (MCC) is taking strong measures to protect ourselves and our customers from the proliferation of counterfeit parts. MCC strongly encourages customers to purchase MCC parts either directly from MCC or from Authorized MCC Distributors who are listed by country on our web page cited below. Products customers buy either from MCC directly or from Authorized MCC Distributors are genuine parts, have full traceability, meet MCC's quality standards for handling and storage. MCC will not provide any warranty coverage or other assistance for parts bought from Unauthorized Sources. MCC is committed to combat this global problem and encourage our customers to do their part in stopping this practice by buying direct or from authorized distributors.