# BIVAR

### SM1210BC-Y/G

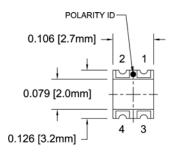
- ♦ Industry Standard Package
- **♦** RoHS Compliant
- ♦ Two Chips in One Package
- **♦** Water Clear Lens
- ♦ Wide Viewing Angle
- ♦ Ideal for Status Indication and Lighting

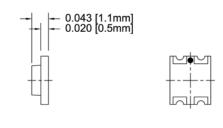


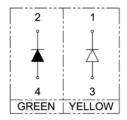
Bivar Surface Mount 1210 package Bi-Color LED combines two chips in a single package. They are ideal for small scale applications where multiple signals need to be displayed. When needed, the third color can be created by powering up both chips together. Bivar offers water clear LED lens for high luminous intensity and wide viewing angles. Wide variety of color and intensity combinations are available to meet any illumination need. The SM1210 LED is packaged in standard tape and reels for pick and place assemblies.


Part Number	Material	Emitted Color	Peak Wavelength λp(nm) TYP.	Lens Appearance	Luminous Intensity (mcd) TYP.	Viewing Angle
SM1210BC-Y/G	GaAsP	YELLOW	583	Water Clear	6	130°
SIVI 12 10BC-17G	GaP	GREEN	568	vvalei Cleai	15	130

### **Outline Dimensions**









#### **Outline Drawings Notes:**

- 1. All dimensions are in inches [millimeters].
- 2. Standard tolerance: ±0.010" unless otherwise noted.







Bivar reserves the right to make changes at any time without notice



## **Absolute Maximum Ratings**

 $T_A = 25^{\circ}C$  unless otherwise noted

Power Dissipation	78 mW	
Forward Current ( DC )	30 mA	
Peak Forward Current <sup>1</sup>	100 mA	
Reverse Voltage	5 V	
Operating Temperature Range	-30 ~ +80°C	
Storage Temperature Range	-40 ~ +85°C	
Lead Soldering Temperature ( 3 mm from the base of the epoxy bulb ) <sup>2</sup>	260°C	

Notes: 1. 10% Duty Cycle, Pulse Width ≤ 0.1 msec. 2.

2. Solder time less than 5 seconds at temperature extreme.

## **Electrical / Optical Characteristics**

 $T_A = 25$ °C &  $I_F = 20$  mA unless otherwise noted

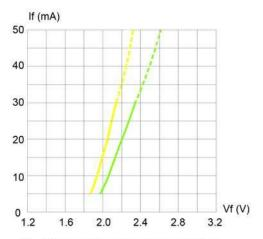
Part Number	Emitted color	Forward Voltage (V) <sup>1</sup>		Recommend Forward Current (mA)		Reverse Current (µA)	Dominant Wavelength (nm) <sup>2</sup>		Luminous Intensity Iv (mcd)			Viewing Angle 2 Θ ½ (deg)			
		MIN	TYP	MAX	MIN	TYP	MAX	MAX	MIN	TYP	MAX	MIN	TYP	MAX	TYP
SM1210BC-Y/G	YELLOW	/	2.0	2.6	1	20	/	10	1	585	1	1	6	1	130
SW1210BC-1/G	GREEN	/	2.3	2.6	/	20	/	10	1	570	/	8	15	1	130

Notes: 1. Tolerance of forward voltage: ±0.05V.

2. Tolerance of dominant wavelength: ±1.0nm.



# Typical Electrical / Optical Characteristics $T_A = 25$ °C unless otherwise noted



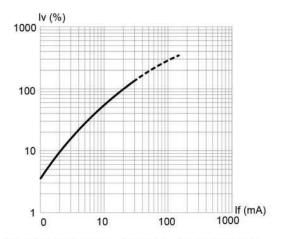
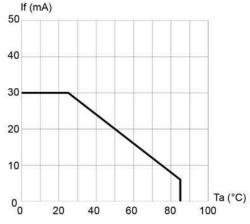


Fig. 1 Forward Current vs. Forward Voltage

Fig. 2 Relative Luminous Intensity vs. Forward Current





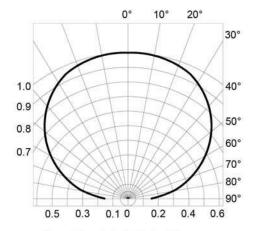
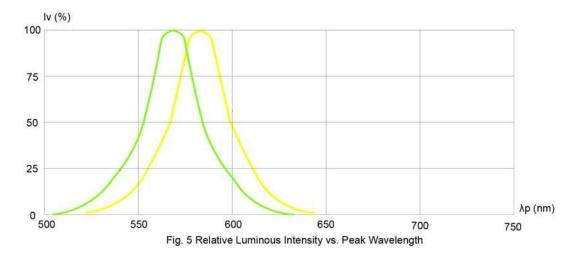
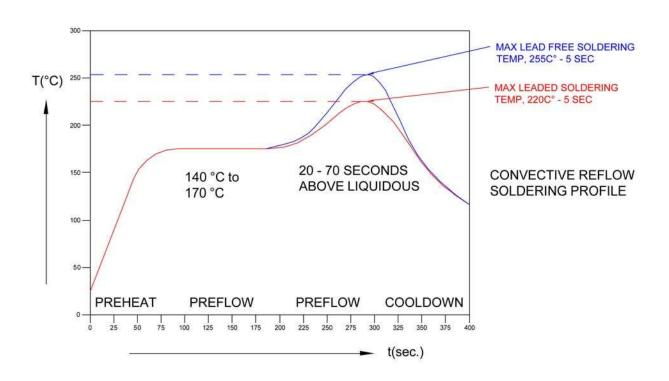


Fig. 4 Directivity Radiation Diagram



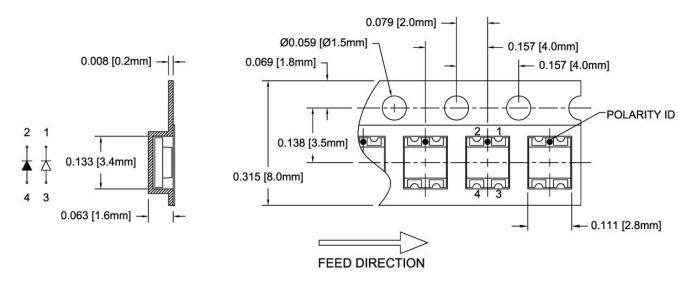


### **Recommended Soldering Conditions**



### **Tape and Reel Dimensions**

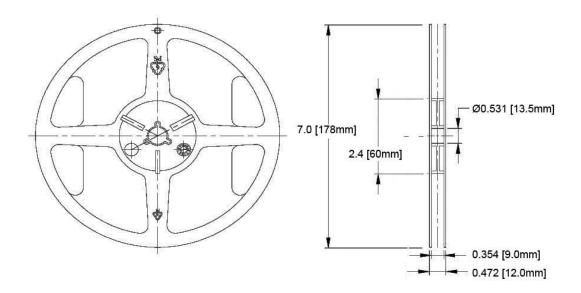
Note: 3000 pcs/Reel



#### Outline Drawings Notes:

- All dimensions are in inches [millimeters].
  Standard tolerance: ±0.010" unless otherwise noted.



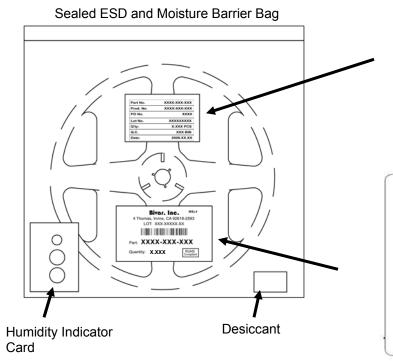


#### **Outline Drawings Notes:**

- 1. All dimensions are in inches [millimeters].
- 2. Standard tolerance unless otherwise noted: X.XXX ± 0.010"

 $X.XXX \pm 0.010^{\circ}$  $X.X \pm 0.1^{\circ}$ 

# Packaging and Labeling Plan Note: 1 Reel / Bag



Part No.	XXXX-XXX-XXX				
Prod. No.	XXXX-XXX-XXX				
PO No.	xxxx				
Lot No.	XXXXXXXX				
Q'ty:	X.XXX PCS				
Q.C.	XXX BIN				
Date:	2008.XX.XX				

Internal Quality Control Label

### Bivar, Inc.

MSL4

4 Thomas, Irvine, CA 92618-2593 LOT: XXX.XXXXXXXX



Part: XXXX-XXX

Quantity: X.XXX

RoHS Compliant

Bivar Standard Packaging Label