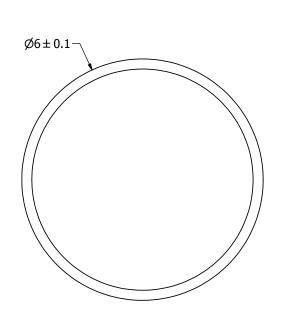
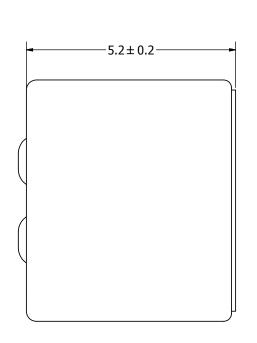
SPECIFICATIONS			
PARAMETERS	VALUES	UNIT	
DIRECTIVITY	OMINI	-	
SENSITIVTY	-46 ± 3	dB	
STANDARD OPERATING VOLTAGE	2	Vdc	
MAX OPERATING VOLTAGE	10	Vdc	
CURRENT CONSUMPTION (MAX)	0.5	mA	
IMPEDANCE	2.2	KOhm	
SIGNAL TO NOISE RATIO (MIN.)	60	dB	
TERMINAL	SOLDER PADS	-	
INTERNAL CAPACITOR	N/A	pF	

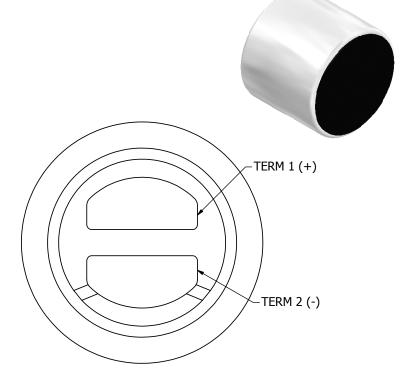
THIS DOCUMENT CONTAINS DATA PROPRIETARY TO PROJECTS UNLIMITED, INC. ANY USE OR REPRODUCTION, IN ANY FORM, WITHOUT PRIOR WRITTEN PERMISSION OF PROJECTS UNLIMITED, INC. IS PROHIBITED.

©2003, Projects Unlimited Inc.

REVISION HISTORY			
LTR	DESCRIPTION	DATE	APPROVED
-	RELEASED FROM ENGINEERING	1/30/2006	
Α	REVISED TO INVENTOR 3-D DRAWING TEMPLATE	10/21/2010	B.R.







## NOTES:

- 1. ALL DIMENSIONS ARE IN MILLIMETERS.
- SPECIFICATIONS SUBJECT TO CHANGE OR WITHDRAWL WITHOUT NOTICE.
- 3. THIS PART IS RoHS 2002/95/EC COMPLIANT.

UNLESS OTHERWISE SPECIFIED:	OLZE	
DIMENSIONS ARE IN MILLIMETERS.	SIZE	
TOLERANCES ARE ±0.5 AND ANGLES ARE ±3°.		
POM-5246	SL-R.idw	

J.A.F.	1/30/20	06	Е
	pul auo a projects unlin		IIIC

Designed by

Checked by	Date	Approved by	Date	Drawn Date	
E.P.	1/30/2006	B.R.	1/30/2006	10/21/2010	
POM-5246L-R					

Microphone Edition Sheet