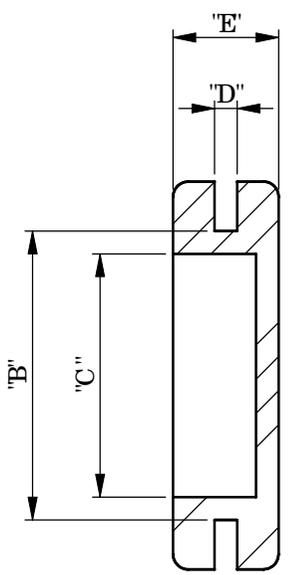
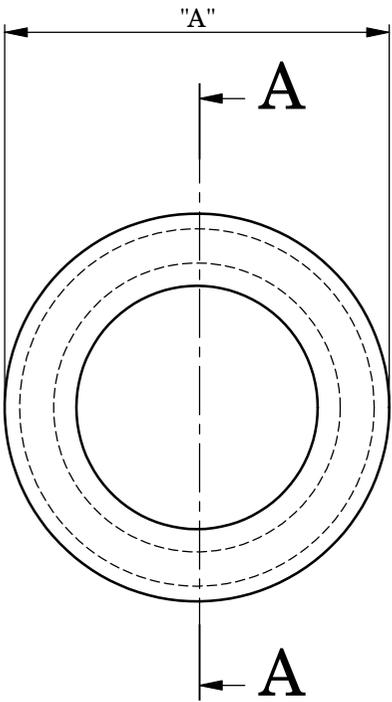



A B C D E F

REV.	MODIFICATION.	DATE	DRN
A	NEW DWG	221295	
B	SCN99-027	290499	JPM
C	SCN01-110	251001	JPM
D	ECN# 802	160604	NJB
E	EC R05-041	310305	NB
06	EC R06-032	180106	OW
07	EC R06-035	260106	OW
08	ECN07-050	270207	OW
09	CO2010506	101208	SF
10	CO2010770	18/08/09	OW



SECTION A-A



**NOTES**  
 1a) METRIC PRIMARY UNITS:mm  
 1b) IMPERIAL SECONDARY UNITS [inches]  
 2) PARTS ALSO AVAILABLE IN V0 RATED MATERIAL (RMS-263) BY SPECIAL ORDER  
 3) PARTS ALSO AVAILABLE IN V0 RATED WHITE MATERIAL (RMS-263) BY SPECIAL ORDER. ADD 'V0WH' TO END OF PART NUMBER

**ALTERNATE UNITS FOR REFERENCE ONLY**

*INFORMATION CONTAINED IN THIS DOCUMENT IS CONFIDENTIAL TO RICHCO INTERNATIONAL Co. Ltd. AND MAY NOT BE DISCLOSED OR REPRODUCED IN WHOLE OR PART WITHOUT THEIR WRITTEN CONSENT.*

<b>RICHCO, INC.</b> WWW.RICHCO-INC.COM		GENERAL TOLERANCE FOR REFERENCE ONLY ±0.5 [.02] UNLESS OTHERWISE STATED ANGULAR ±1°	
		THIRD ANGLE	
MATERIAL: <b>TPE (RMS-262)</b>		COLOUR: <b>BLACK</b>	
DESCRIPTION: <b>DIAPHRAGM GROMMET, BLIND</b>		PART No.: <b>SEE TABLE</b>	
DRG No.: <b>770-0001</b>	NPR No.: <b>N/A</b>	SHEET SIZE: <b>A4</b>	
DRN: <b>OW</b>	DATE: <b>31/03/05</b>	CHKD: <b>NB</b>	DATE: <b>31/03/05</b>
SCALE: <b>NTS</b>	SHEET No.: <b>1 OF 1</b>		

PART No.	"A"	"B"	"C"	"D"	"E"
DGB-2.5	9.4 [.37]	6.4 [.25]	4.1 [.16]	0.8 [.03]	3.6 [.14]
DGB-4	12.7 [.50]	9.9 [.39]	6.4 [.25]	1.5 [.06]	6.6 [.26]
DGB-5	15.7 [.62]	12.5 [.49]	9.5 [.37]		6.4 [.25]
DGB-6	17.5 [.69]	11.0 [.43]	8.0 [.31]		8.0 [.31]
DGB-7	19.0 [.75]	16.0 [.63]	11.0 [.43]		8.0 [.31]
DGB-10	25.5 [1.00]	22.0 [.87]	18.4 [.72]		7.0 [.28]
DGB-11		19.0 [.75]	16.0 [.63]		8.0 [.31]
DGB-13		25.5 [1.00]	20.5 [.81]		8.0 [.31]

A B C D E F FORM No. 0145/03