## Elinx<sup>™</sup> EIRP305-T

## 5 Port Industrial Ethernet Switch with 4 PoE Injector Ports

- ✓ Five 10/100 Base-T Ethernet Ports
- ✓ Four 802.3af End-point PoE Injector Ports
- ✓ 3000V EFT & 6000V ESD Protection
- ✓ Dual 48 VDC Power Inputs
- Wide Operating Temperature

The EIRP305-T is a five Port Unmanaged Industrial Ethernet Switch with four 802.3af (Alternative A) end-point Power-Over-Ethernet injector ports. As power sourcing equipment (PSE), these ports can be used to power 802.3af compliant powered devices (PD). This eliminates the need for a separate power line to each end device.

High-Speed Transmissions: The EIRP305-T includes a switch controller that automatically senses transmission speed (10/100 Mbps). The RJ-45 interface also auto-detects MDI or MDI-X, eliminating the requirement for a crossover cable. Each port is buffered and supports store-and-forward protocol.

Dual Power Input: To reduce the risk of power failure, the EIRP305-T provides two 48 VDC power inputs. If the power fails, the switch will automatically use the secondary power input. Also, if the power goes out the corresponding P1 or P2 LED will go out and the Fault LED will light. The contacts for the alarm output will also open.

Flexible Mounting: The switch features a space saving IP30 metal enclosure that can be DIN or Panel mounted.

Transient Protection: The power line input on the EIRP305-T offers protection from up to 3,000 V EFT. The Ethernet ports offer up to 6,000 V ESD protection. These features make the switch reliable and suitable for use in harsh electrical environments.

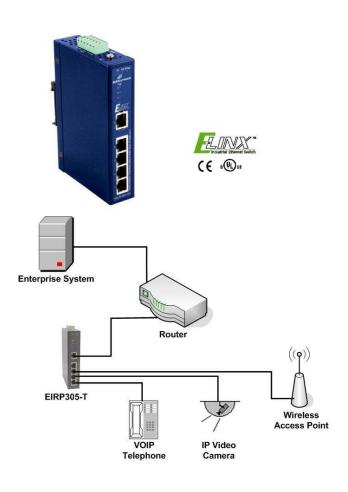
Wide Operating Temperature: With an operating temperature of -40 to 75 ℃ (-40 to 167°F), this switch is suitable for use in some

of the harshest industrial environments that exist.

Easy Troubleshooting: There are two LED indicators for each port that display the link status and transmission speed. Three LED indicators for power (P1, P2 and Fault) show power status. FWD LED's for each PoE port indicate if the switch is providing power to the end-point device. These indicators allow you to quickly diagnose and correct problems and ensure your network remains reliable.

B&B Electronics' Elinx™ Brand Ethernet Switches are your number one choice for reliable performance in harsh industrial environments





Ordering Information	
Model Number EIRP305-T	<b>Description</b> 5 Port Industrial Switch (4 PoE Ports)
Accessories	
MDR-100-48	48VDC, 2A, DIN Mount Power Supply

## Specifications

Regulatory		
Approvals	FCC, CE, UL	
	UL File Number: E173795	
Free Fall	IEC60068-2-32	
Shock	IEC60068-2-27	
Vibration	IEC60068-2-6	

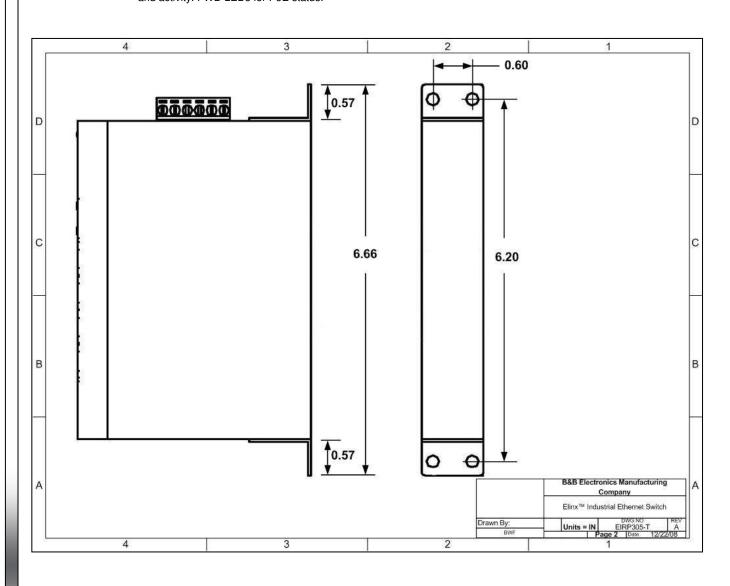
## **B&B ELECTRONICS**

**IEEE 802.3** 

Specifications IEEE Standards 802.3. 10Base-T Ethernet IEEE 802.3u 100Base-TX and 100Base-FX Fast Ethernet IEEE 802.3x Flow Control and Back Pressure IEEE 802.3af Power Over Ethernet **Network Specifications** Back-plane (Switching Fabric): 1.0 Gbps

Network Specifications		
Architecture	Back-plane (Switching Fabric): 1.0 Gbps Throughput (Full-dux): 1.488 Mpps@64bytes	
Transfer Rate	14,880 pps Ethernet Port 148,800 pps Fast Ethernet Port	
Buffer	448 Kbits	
MAC Table	2K	
Miscl	Broadcast Storm Filtering CSMA/CD	
Interface		
RJ-45 Ports	5 x 10/100BaseT, Auto MDI/MDI-X	
ESD Protection	6000V ESD Protection	
PoE	802.3af End-point Alternative A (4 Ports) Positive (VCC+): Pins 1 and 2 Negative (VCC-): Pins 3 and 6 Data: Pins 1, 2, 3, and 6	
LED Indicators	P1 (Power 1), P2 (Power 2), Fault (Power Fault), RJ-45 Ports have 2 LED's to indicate LINK and activity. FWD LEDs for PoE status.	

Power		
Input Voltage	Dual 48 VDC Inputs	
	Reverse Polarity Protection	
Power Connection	Removable Terminal Block	
Wire Size	12 to 24 AWG	
Power Use	3.4 Watts (without PoE)	
	57 Watts (full load PoE)	
Fault Output	1 Relay Output – Normally Closed	
EFT Protection	3000 V EFT Protection	
Environmental		
Op. Temp	- 40 to 75 ℃ (-40 to 167 ℉)	
Storage Temp	- 40 to 85 ℃ (-40 to 185 ℉)	
Op. Humidity	0 to 95%	
Mechanical		
Enclosure	IP30 Metal Enclosure	
Mounting	35mm DIN Rail or Panel Mount Attachments	
Dimensions	1.2 x 3.8 x 5.5 in (3.0 x 9.7 x 14.0 cm)	



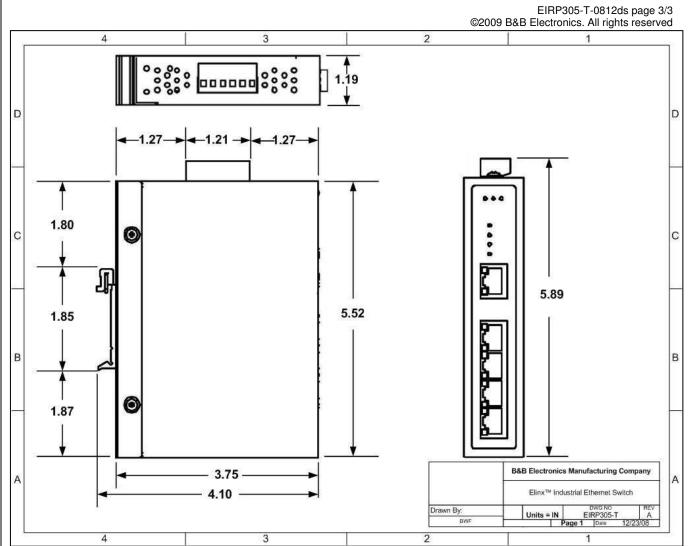


www.bb-elec.com orders@bb-elec.com support@bb-elec.com International Office: 707 Dayton Road PO Box 1040 Ottawa, IL 61350 USA 815-433-5100 Fax 433-5104

BSB ELECTRONICS European Office: Westlink Commercial Park Oranmore Co. Galway Ireland +353 91 792444 Fax +353 91 792444









www.bb-elec.com orders@bb-elec.com support@bb-elec.com International Office: 707 Dayton Road PO Box 1040 Ottawa, IL 61350 USA 815-433-5100 Fax 433-5104 BSB ELECTRONICS iuropean Office: Westlink Commercial Park Oranmore Co. Galway Ireland +353 91 792444 Fax +353 91 792444