

CE

Model Number

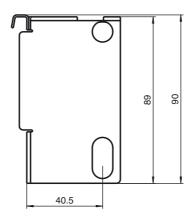
OMH-RL28-C

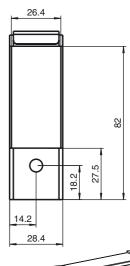
Weld slag cover model

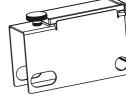
Features

- · Protection from welding beads
- · Simple and fast mounting

Dimensions







Technical data

General	specification
General	specification

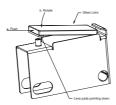
Accessories provided	glass M4 x 8 mm thumb screw	
Mechanical specifications		
Material		
Housing	Metal sheet (steel), black-coated	
Optical face	glass	
Suitable series		
Series	RL28 RL29	

Mounting

Step 1

- · Push lens into the lip on the housing as shown.
- · Rotate lens into position as shown.

Caution: Glass lens is fragile, handle with care



Step 2

• After lens has been rotated into it's correct position. Secure it as shown below. Caution: Do not over tighten, glass lens is very fragile.



www.pepperl-fuchs.com